TFS4.5FT Tropical Compressor R134a 115-127V 60Hz



R134a

"102G

3432

SECOP

TFS4.5FT 115V-60Hz 1PH CNOUS THERMALLY PROTECTED Approval mark

General

Code number	102G3432
Approvals	UL984
Compressors on pallet	125

Application

Application	LBP/MBP			
Frequency	Hz	50	60	
Evaporating temperature	°F	_	-31 to 45	
Voltage range	V	_	95 - 135	
Max. condensing temperature continuous (short)	°F	_	140 (158)	
Max. winding temperature continuous (short)	°F	_	257 (257)	

= Static cooling normally sufficient

TFS4.5FT

■ SUCTION

O = Oil cooling

Application

Blue stripe

Approvals

Barcode on white background

Green background

Country of origin or manufacturer

F₁ = Fan cooling 1.5 m/s (compressor compartment temperature equal to ambient temperature)

F₂ = Fan cooling 3.0 m/s necessary

SG = Suction gas cooling normally sufficent

= not applicable in this area

Cooling requirements

Frequency	Hz		50			60	
Application		LBP	MBP	HBP	LBP	MBP	HBP
90°F		_	_	_	F ₁	F ₁	_
100°F		_	_	_	F ₁	F ₁	_
110°F		_	_	_	F ₁	F ₁	_

Remarks on application: In capillary tube systems where non-equalized pressures may occur at compressor start, or in areas with short power supply drop-outs, a starting capacitor can be used for ensuring a successful start (CSIR).

Motor

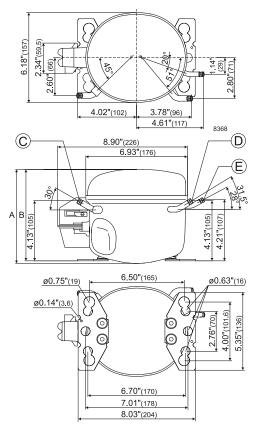
Motor type	RSIR/CSIR			
LRA (rated after 4 sec. UL984), HST LST	Α	_	20.1	
Cut in Current, HST LST	Α	_	20.1	
Resistance, main start winding (77°F)	Ω	3.3	8.8	

Design

Displacement	cu.in	0.29
Oil quantity (type)	fl.oz.	9.5 (polyolester)
Maximum refrigerant charge	OZ.	14.0
Free gas volume in compressor	fl.oz.	57.3
Weight without electrical equipment	lbs.	14.9

Dimensions

Dimensions		
Height	inch	A 6.81
		B 6.65
		B1 –
		B2 –
Suction connector	location, I.D. in. angle	C 0.252-0.259 30°
	material comment	Cu-plated steel Rubber plug
Process connector	location, I.D. in. angle	D 0.252-0.259 31.5°
	material comment	Cu-plated steel Rubber plug
Discharge connector	location, I.D. in. angle	E 0.202-0.205 28°
	material comment	Cu-plated steel Rubber plug
Oil cooler connector	location, I.D. in. angle	F –
	material comment	_
Remarks:		



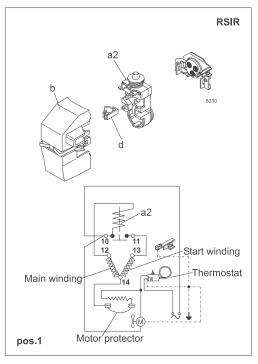
ASHRAE LBP

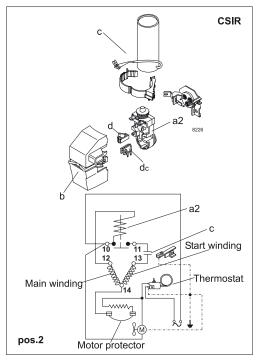
115V, 60Hz, static cooling

Evap. temp. in °F	-49	-40	-30	-20	-13	-10	0	10	14	20	30	40	41	45	50	59	68
Capacity in BTU/h			245	340	431	477	654	875	974	1135	1445	1793	1835	1987			
Power cons. in W			90	108	121	127	148	172	182	197	225	254	257	270			
Current cons. in A			1.88	1.94	1.99	2.02	2.12	2.25	2.31	2.41	2.60	2.83	2.86	2.96			
EER in BTU/Wh			2.72	3.16	3.56	3.75	4.40	5.09	5.36	5.76	6.43	7.06	7.14	7.37			

EN 12900 Household (CECOMAF) 115V, 60Hz, static cooling

Evap. temp. in °F	-49	-40	-30	-20	-13	-10	0	10	14	20	30	40	41	45	50	59	68
Capacity in W			58	80	102	113	155	208	231	269	343	425	435	471			
Power cons. in W			90	108	121	127	148	172	182	197	225	254	258	270			
Current cons. in A			1.88	1.94	1.99	2.02	2.12	2.25	2.31	2.41	2.60	2.83	2.86	2.96			
COP in W/W			0.64	0.75	0.84	0.89	1.04	1.21	1.27	1.37	1.52	1.67	1.69	1.74			





Accessories for TFS4.5FT	Figure	Code number
Starting relay (protector incl.)	a2	117U4113
Protector 3/4 in. Texas Instrume	nts (pos.1)	MRP39AIL-6
Starting relay (protector incl.)	a2	117U4126
Protector 3/4 in. Texas Instrume	nts (pos.2)	MRP39AIL-6
Start. capacitor 320 µF	С	117U5022
Cover	b	117U1021
Cord relief	d	117U0349
Cord relief capacitor	dc	117U0349

Test conditions	ASHRAE LBP	EN 12900/ CECOMAF
Condensing temp.	130°F	131°F
Ambient temp.	90°F	90°F
Suction gas temp.	90°F	90°F
Liquid temperature	90°F	131°F

Mounting accessories		Code number
Bolt joint for one comp.	Ø: 5/8 in.	118-1917
Bolt joint in quantities	Ø: 5/8 in.	118-1918
Snap-on in quantities	Ø: 5/8 in.	118-1919

Danfoss can accept no responsibility for possible errors in catalogues, brochures and other printed material. Danfoss reserves the right to alter its products without notice. This also applies to products already on order provided that such alterations can be made without subsequential changes being necessary in specifications already agreed.

All trademarks in this material are property of the respective companies. Danfoss and the Danfoss logotype are trademarks of Danfoss A/S. All rights reserved.