

# NL9FT Tropical Compressor R134a 220-240V 50Hz

## General

Code number	105G6828
Approvals	EN 60335-2-34, CCC
Compressors on pallet	80

## Application

Application	LBP				
Frequency	Hz	50	60		
Evaporating temperature	°C	-35 to -10	_		
Voltage range	V	187 - 254	_		
Max. condensing temperature continuous (short)	°C	60 (70)	_		
Max. winding temperature continuous (short)	°C	125 (135)	_		

## **Cooling requirements**

Hz	50					
	LBP	MBP	HBP	LBP	MBP	HBP
	S	_	_	_	_	_
	F <sub>1</sub>	_	_	_	_	_
	F <sub>1</sub>	_	_	_	_	_
	Hz	LBP S F1	LBP MBP S - F1 -	LBP   MBP   HBP   S   -   -	LBP   MBP   HBP   LBP   S   -   -   -	LBP   MBP   HBP   LBP   MBP   S   -   -   -   -

Remarks on application: In capillary tube systems where non-equalized pressures may occur at compressor start, or in areas with short power supply drop-outs, a starting capacitor can be used for ensuring a successful start (CSIR).

# Application NL9FT Blue stripe R134a SUCTION Approvals Barcode on white background Yellow background Country of origin or manufacturer SECOP Formerly Danloss Compressor Formerly Dan

- S = Static cooling normally sufficient
  - = Oil cooling
- F<sub>1</sub> = Fan cooling 1.5 m/s (compressor compartment temperature equal to ambient temperature)
- $F_2$  = Fan cooling 3.0 m/s necessary
- SG = Suction gas cooling normally sufficent
  - = not applicable in this area

## Motor

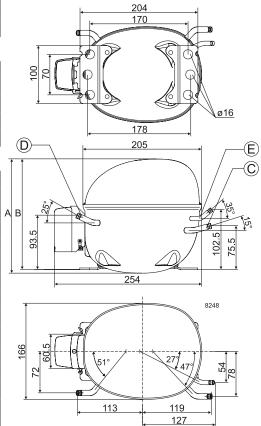
Motor type	RSIR				
LRA (rated after 4 sec. UL984), HST   LST	Α	8.2	8.1		
Cut in Current, HST   LST	Α	8.2	12.8		
Resistance, main   start winding (25°C)	Ω	8.9	12.0		

## Design

Displacement	cm <sup>3</sup>	8.35
Oil quantity (type)	cm <sup>3</sup>	320
Maximum refrigerant charge	g	400
Free gas volume in compressor	cm <sup>3</sup>	2360
Weight without electrical equipment	kg	10.0

### **Dimensions**

Height	mm	A 197
-		B 191
		B1 –
		B2 –
Suction connector	location/I.D. mm   angle	C 6.2   15°
	material   comment	Cu-plated steel   Al cap
Process connector	location/I.D. mm   angle	D 6.2   25°
	material   comment	Cu-plated steel   Al cap
Discharge connector	location/I.D. mm   angle	E 5.0   35°
	material   comment	Cu-plated steel   Al cap
Oil cooler connector	location/I.D. mm   angle	F –
	material   comment	_
Connector tolerance	I.D. mm	±0.09, on 5.0 +0.12/+0.20
Remarks:		

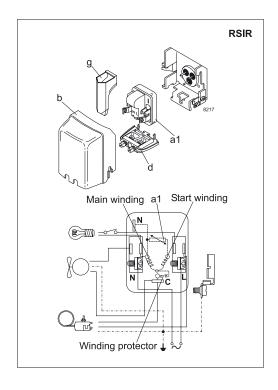


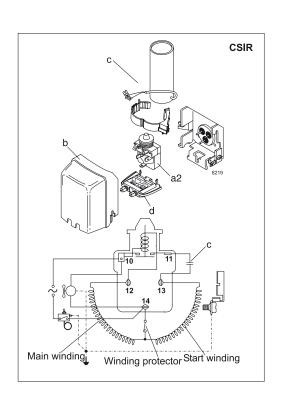
# **EN 12900 Household (CECOMAF)** 220V, 50Hz, static cooling, PTC consumption incl.

Evap. temp in °C	-45	-40	-35	-30	-25	-23.3	-20	-15	-10	-6.7	-5	0	5	7.2	10	15	20
Capacity in W			87	120	162	178	213	275	350								
Power cons. in W			127	146	169	178	195	223	252								
Current cons. in A			1.18	1.22	1.28	1.30	1.36	1.45	1.55								
COP in W/W			0.69	0.82	0.95	1.00	1.09	1.24	1.39								

ASHRAE LBP	220V, 50Hz, static cooling, PTC consumption incl.

Evap. temp in °C	-45	-40	-35	-30	-25	-23.3	-20	-15	-10	-6.7	-5	0	5	7.2	10	15	20
Capacity in W			107	148	199	219	262	339	432								
Power cons. in W			127	146	169	178	195	223	252								
Current cons. in A			1.18	1.22	1.28	1.30	1.36	1.45	1.55								
COP in W/W			0.84	1.01	1.17	1.23	1.34	1.52	1.72								





Accessories for	NL9FT	Figure	Code number
PTC starting device	6.3 mm spade connectors	-1	103N0011
	4.8 mm spade connectors	a1	103N0018
Starting relay	6.3 mm spade connectors	a2	117U6015
Start capacitor 80 µF	6.3 mm spade connectors	С	117U5015
Cover		b	103N2010
Cord relief		d	103N1010
Protection screen for P7	ГС	g	103N0476

Test conditions	EN 12900/ CECOMAF	ASHRAE
Condensing temperature	55°C	55°C
Ambient temperature	32°C	32°C
Suction gas temperature	32°C	32°C
Liquid temperature	no subcooling	32°C

Mounting accessories		Code number
Bolt joint for one comp.	Ø: 16 mm	118-1917
Bolt joint in quantities	Ø: 16 mm	118-1918
Snap-on in quantities	Ø: 16 mm	118-1919

Danfoss can accept no responsibility for possible errors in catalogues, brochures and other printed material. Danfoss reserves the right to alter its products without notice. This also applies to products already on order provided that such alterations can be made without subsequential changes being necessary in specifications already agreed.

All trademarks in this material are property of the respective companies. Danfoss and the Danfoss logotype are trademarks of Danfoss A/S. All rights reserved.