

NL9F Standard Compressor R134a 220-240V 50Hz

General

Code number	105G6802
Approvals	EN 60335-2-34 with Annex AA
Compressors on pallet	80

Application

Application	LBP			
Frequency	Hz	50	60	
Evaporating temperature	°C	-35 to -10	_	
Voltage range	V	198 - 254	_	
Max. condensing temperature continuous (short)	°C	60 (70)	_	
Max. winding temperature continuous (short)	°C	125 (135)	_	

Cooling requirements

Frequency	Hz		50			60	
Application		LBP	МВР	HBP	LBP	MBP	HBP
32°C		S	_	_	_	_	_
38°C		S	_	_	_	_	-
43°C		_	_	_	_	_	_

Remarks on application:

Application NL9F

Blue stripe

R134a

SUCTION

Approvals

Barcode on white background

Yellow background

Country of origin or manufacturer

SECOP

Formerly Danies Compressors

R134a

SUCTION

Serial number 105G

6802

Made by Secop

- S = Static cooling normally sufficient
 - = Oil cooling
- F₁ = Fan cooling 1.5 m/s (compressor compartment temperature equal to ambient temperature)
- F₂ = Fan cooling 3.0 m/s necessary
- SG = Suction gas cooling normally sufficent
 - = not applicable in this area

Motor

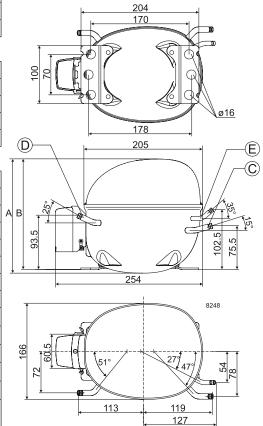
Motor type	RSIR/CSIR				
LRA (rated after 4 sec. UL984), HST LST	Α	7.9	6.6		
Cut in Current, HST LST	Α	7.9	10.9		
Resistance, main start winding (25°C)	Ω	10.7	13.0		

Design

Displacement	cm ³	8.35
Oil quantity (type)	cm ³	320 (polyolester)
Maximum refrigerant charge	g	400
Free gas volume in compressor	cm ³	2280
Weight without electrical equipment	kg	10.0

Dimensions

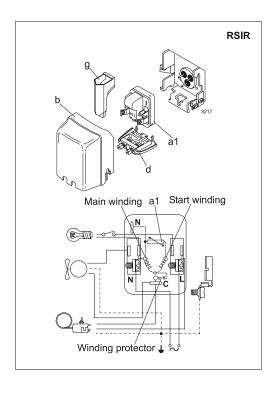
Difficusions		
Height	mm	A 197
		B 191
		B1 –
		B2 –
Suction connector	location/I.D. mm angle	C 8.2 15°
	material comment	Cu-plated steel Al cap
Process connector	location/I.D. mm angle	D 6.2 25°
	material comment	Cu-plated steel Al cap
Discharge connector	location/I.D. mm angle	E 6.2 35°
	material comment	Cu-plated steel Al cap
Oil cooler connector	location/I.D. mm angle	F –
	material comment	_
Connector tolerance	I.D. mm	±0.09
Remarks:		

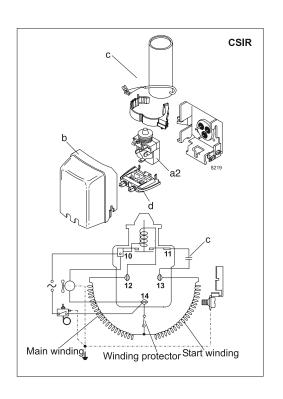


EN 12900 Household (CECOMAF) 220V, 50Hz, static cooling

Evap. temp in °C	-45	-40	-35	-30	-25	-23.3	-20	-15	-10	-6.7	-5	0	5	7.2	10	15	20
Capacity in W			74	111	155	172	207	268	340								
Power cons. in W			109	139	167	176	195	226	260								
Current cons. in A			0.89	0.97	1.07	1.11	1.18	1.29	1.42								
COP in W/W			0.68	0.80	0.93	0.97	1.06	1.19	1.31								

Evap. temp in °C	-45	-40	-35	-30	-25	-23.3	-20	-15	-10	-6.7	-5	0	5	7.2	10	15	20
Capacity in W			92	138	192	213	256	332	421								
Power cons. in W			110	139	167	176	195	225	259								
Current cons. in A			0.89	0.97	1.07	1.10	1.18	1.29	1.41								
COP in W/W			0.84	0.99	1.15	1.21	1.32	1.48	1.63								





Accessories for	NL9F	Figure	Code number
PTC starting device	6.3 mm spade connectors	-1	103N0011
	4.8 mm spade connectors	a1	103N0018
Starting relay	6.3 mm spade connectors	a2	117U6001
Start capacitor 80 µF	6.3 mm spade connectors	С	117U5015
Cover		b	103N2010
Cord relief		d	103N1010
Protection screen for P7	ГС	g	103N0476

Test conditions	EN 12900/ CECOMAF	ASHRAE
Condensing temperature	55°C	54.4°C
Ambient temperature	32°C	32°C
Suction gas temperature	32°C	32°C
Liquid temperature	no subcooling	32°C

Mounting accessories		Code number
Bolt joint for one comp.	Ø: 16 mm	118-1917
Bolt joint in quantities	Ø: 16 mm	118-1918
Snap-on in quantities	Ø: 16 mm	118-1919

Danfoss can accept no responsibility for possible errors in catalogues, brochures and other printed material. Danfoss reserves the right to alter its products without notice. This also applies to products already on order provided that such alterations can be made without subsequential changes being necessary in specifications already agreed.

All trademarks in this material are property of the respective companies. Danfoss and the Danfoss logotype are trademarks of Danfoss A/S. All rights reserved.