

# TLS7F Standard Compressor R134a 220-240V 50Hz

#### General

Code number	102G4720
Approvals	EN 60335-2-34 w. Annex AA
Compressors on pallet	125

### Application

Application		LI	3P
Frequency	Hz	50	60
Evaporating temperature	°C	-35 to -10	_
Voltage range	V	198 - 254	_
Max. condensing temperature continuous (short)	°C	60 (70)	_
Max. winding temperature continuous (short)	°C	125 (135)	_

#### **Cooling requirements**

Frequency	Hz	50					
Application		LBP	MBP	HBP	LBP	МВР	HBP
32°C		S	_	_	_	_	_
38°C		S	_	_	_	_	_
43°C		_	_	_	_	_	_

Remarks on application: run capacitor 4 µF compulsory in 38°C ambient temperature

# Application TLS7F Blue stripe R134a Approvals Barcode on white background Yellow background Country of origin or manufacturer SECOP Formerly Danloss Compressors R134a Serial number 102G 4720 Made by Secop

- S = Static cooling normally sufficient
  - = Oil cooling
- F<sub>1</sub> = Fan cooling 1.5 m/s (compressor compartment temperature equal to ambient temperature)
- F<sub>2</sub> = Fan cooling 3.0 m/s necessary
- SG = Suction gas cooling normally sufficent
  - = not applicable in this area

#### Motor

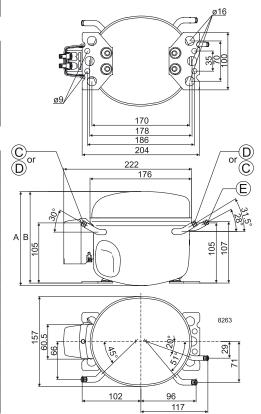
Motor type	RSIR/RSCR/CSIR			
LRA (rated after 4 sec. UL984), HST   LST	Α	5.7	5.4	
Cut in Current, HST   LST	Α	5.7	9.7	
Resistance, main   start winding (25°C)	Ω	14.5	14.8	

#### Design

Displacement	cm <sup>3</sup>	6.49
Oil quantity (type)	cm <sup>3</sup>	180 (polyolester)
Maximum refrigerant charge	g	400
Free gas volume in compressor	cm <sup>3</sup>	1790
Weight without electrical equipment	kg	7.5

#### **Dimensions**

Height	mm	A 173
		B 169
		B1 –
		B2 –
Suction connector	location/I.D. mm   angle	C 6.2   30°
	material   comment	Cu-plated steel   Al cap
Process connector	location/I.D. mm   angle	D 6.2   31.5°
	material   comment	Cu-plated steel   Al cap
Discharge connector	location/I.D. mm   angle	E 5.0   28°
	material   comment	Cu-plated steel   Al cap
Oil cooler connector	location/I.D. mm   angle	F –
	material   comment	_
Connector tolerance	I.D. mm	±0.09, on 5.0 +0.12/+0.20
Remarks:		

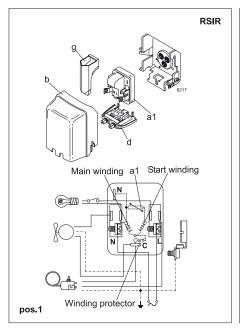


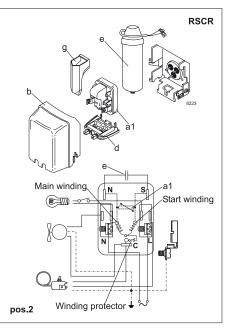
## **EN 12900 Household (CECOMAF)** 220V, 50Hz, static cooling, PTC consumption incl.

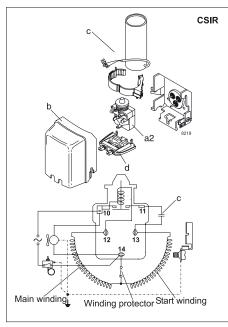
Evap. temp in °C	-45	-40	-35	-30	-25	-23.3	-20	-15	-10	-6.7	-5	0	5	7.2	10	15	20
Capacity in W			66	89	120	133	160	208	264								
Power cons. in W			97	116	136	143	158	182	207								
Current cons. in A			0.87	0.91	0.96	0.98	1.03	1.11	1.20								
COP in W/W			0.68	0.77	0.88	0.92	1.01	1.14	1.28								

# **ASHRAE LBP** 220V, 50Hz, static cooling, PTC consumption incl.

Evap. temp in °C	-45	-40	-35	-30	-25	-23.3	-20	-15	-10	-6.7	-5	0	5	7.2	10	15	20
Capacity in W			81	109	148	163	197	256	326								
Power cons. in W			97	116	136	143	158	182	207								
Current cons. in A			0.87	0.91	0.96	0.98	1.03	1.11	1.20								
COP in W/W			0.84	0.94	1.09	1.14	1.24	1.41	1.57								







Accessories for	TLS7F	Figure	Code number
PTC starting device	6.3 mm spade connectors	a1	103N0011
	4.8 mm spade connectors	(pos. 1)	103N0018
PTC starting device	6.3 mm spade connectors	a1	103N0016
	4.8 mm spade connectors	(pos. 2)	103N0021
Starting relay	6.3 mm spade connectors	a2	117U6000
Start capacitor 60 µF	6.3 mm spade connectors	С	117U5014
Cover		b	103N2010
Cord relief		d	103N1010
Run capacitor	6.3 mm spade connectors		117-7117
4 μF (optional)	4.8 mm spade connectors	е	117-7119
Protection screen for PT	C	g	103N0476

Test conditions	EN 12900/ CECOMAF	ASHRAE
Condensing temperature	55°C	54.4°C
Ambient temperature	32°C	32°C
Suction gas temperature	32°C	32°C
Liquid temperature	no subcooling	32°C

Mounting accessories		Code number
Bolt joint for one comp.	Ø: 16 mm	118-1917
Bolt joint in quantities	Ø: 16 mm	118-1918
Snap-on in quantities	Ø: 16 mm	118-1919

Danfoss can accept no responsibility for possible errors in catalogues, brochures and other printed material. Danfoss reserves the right to alter its products without notice. This also applies to products already on order provided that such alterations can be made without subsequential changes being necessary in specifications already agreed.

All trademarks in this material are property of the respective companies. Danfoss and the Danfoss logotype are trademarks of Danfoss A/S. All rights reserved.