

NL6FT Tropical Compressor R134a 220-240V 50/60Hz

General

Code number	105G6628
Approvals	EN 60335-2-34, CCC
Compressors on pallet	80

Application

Application	LBP				
Frequency	Hz	50	60		
Evaporating temperature	ů	-35 to -10	-35 to -10		
Voltage range	٧	187 - 254	198 - 254		
Max. condensing temperature continuous (short)	°C	60 (70)	60 (70)		
Max. winding temperature continuous (short)	°C	125 (135)	125 (135)		

Cooling requirements

Frequency	Hz	50					
Application		LBP	МВР	HBP	LBP	МВР	HBP
32°C		S	_	_	_	_	_
38°C		S	_	_	_	_	-
43°C		S	_	_	_	_	_

Remarks on application: In capillary tube systems where non-equalized pressures may occur at compressor start, or in areas with short power supply drop-outs, a starting capacitor can be used for ensuring a successful start (CSIR).

Application NL6FT Blue stripe R134a SUCTION Approvals Barcode on white background Yellow background Country of origin or manufacturer

- S = Static cooling normally sufficient
 - = Oil cooling
- F₁ = Fan cooling 1.5 m/s (compressor compartment temperature equal to ambient temperature)
- F_2 = Fan cooling 3.0 m/s necessary
- SG = Suction gas cooling normally sufficent
 - = not applicable in this area

Motor

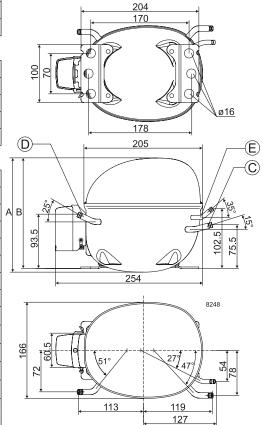
Motor type		RSIR	/CSIR
LRA (rated after 4 sec. UL984), HST LST	Α	7.4	5.9
Cut in Current, HST LST	Α	7.4	10.3
Resistance, main start winding (25°C)	Ω	12.6	12.4

Design

_			
Displacement	cm ³	6.13	
Oil quantity (type)	cm ³	320	
Maximum refrigerant charge	g	400	
Free gas volume in compressor	cm ³	2360	
Weight without electrical equipm	nent kg	10.0	

Dimensions

Height	mm	A 197
		B 191
		B1 –
		B2 –
Suction connector	location/I.D. mm angle	C 6.2 15°
	material comment	Cu-plated steel Al cap
Process connector	location/I.D. mm angle	D 6.2 25°
	material comment	Cu-plated steel Al cap
Discharge connector	location/I.D. mm angle	E 5.0 35°
	material comment	Cu-plated steel Al cap
Oil cooler connector	location/I.D. mm angle	F –
	material comment	_
Connector tolerance	I.D. mm	±0.09, on 5.0 +0.12/+0.20
Remarks:		

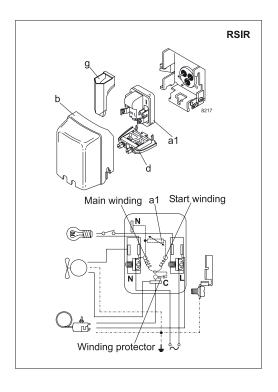


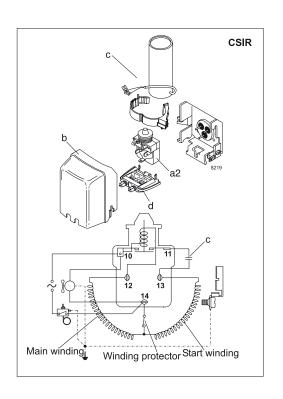
EN 12900 Household (CECOMAF) 220V, 50Hz, static cooling, PTC consumption incl.

Evap. temp in °C	-45	-40	-35	-30	-25	-23.3	-20	-15	-10	-6.7	-5	0	5	7.2	10	15	20
Capacity in W			60	84	115	127	152	198	253								
Power cons. in W			93	107	123	130	142	163	184								
Current cons. in A			0.77	0.80	0.84	0.85	0.89	0.96	1.04								
COP in W/W			0.65	0.79	0.93	0.98	1.07	1.22	1.37								

ASHRAE LBP	220V, 50Hz, static cooling, PTC consumption incl.
------------	---

Evap. temp in °C	-45	-40	-35	-30	-25	-23.3	-20	-15	-10	-6.7	-5	0	5	7.2	10	15	20
Capacity in W			74	104	141	156	188	244	311								
Power cons. in W			93	107	123	130	142	163	184								
Current cons. in A			0.77	0.80	0.84	0.85	0.89	0.96	1.04								
COP in W/W			0.80	0.97	1.15	1.21	1.32	1.50	1.69								





Accessories for	NL6FT	Figure	Code number
PTC starting device	6.3 mm spade connectors		103N0011
	4.8 mm spade connectors	a1	103N0018
Starting relay	6.3 mm spade connectors	a2	117U6000
Start capacitor 80 µF	6.3 mm spade connectors	С	117U5015
Cover		b	103N2010
Cord relief		d	103N1010
Protection screen for PT	-C	g	103N0476

Test conditions	EN 12900/ CECOMAF	ASHRAE
Condensing temperature	55°C	55°C
Ambient temperature	32°C	32°C
Suction gas temperature	32°C	32°C
Liquid temperature	no subcooling	32°C

Mounting accessories		Code number
Bolt joint for one comp.	Ø: 16 mm	118-1917
Bolt joint in quantities	Ø: 16 mm	118-1918
Snap-on in quantities	Ø: 16 mm	118-1919

Danfoss can accept no responsibility for possible errors in catalogues, brochures and other printed material. Danfoss reserves the right to alter its products without notice. This also applies to products already on order provided that such alterations can be made without subsequential changes being necessary in specifications already agreed.

All trademarks in this material are property of the respective companies. Danfoss and the Danfoss logotype are trademarks of Danfoss A/S. All rights reserved.